Clouds

Curious George loves to watch the clouds! He wants you to look at the clouds with him. Together, you will learn about letters, alphabetical order, and rhyming words. This will help you become a good reader and writer!

You will learn about:

- Capital and lowercase letters A to Z
- ABC order of letters
- Rhyming words

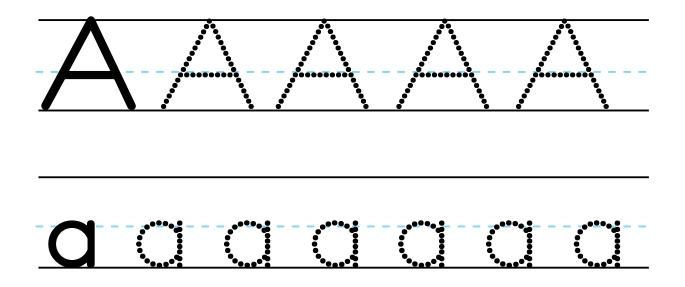
Now let's see what we can find in the clouds!

Parents, Teachers, and Caregivers:


Read the directions aloud to your children. Help children complete the activities. Offer guidance, encouragement, and praise to instill a love of learning.

The Letter A

Trace the dotted lines on the capital and lowercase letter A's.

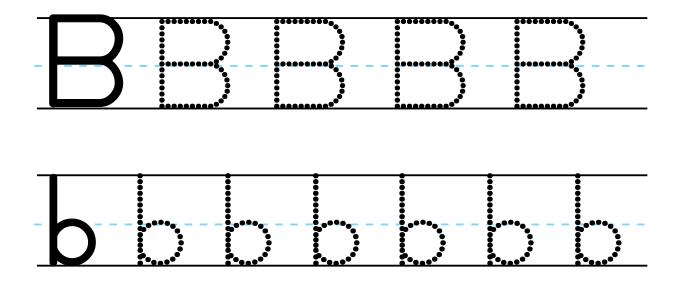


Underline all the letter *a*'s in the words below.



The Letter B

Trace the dotted lines on the capital and lowercase letter B's.

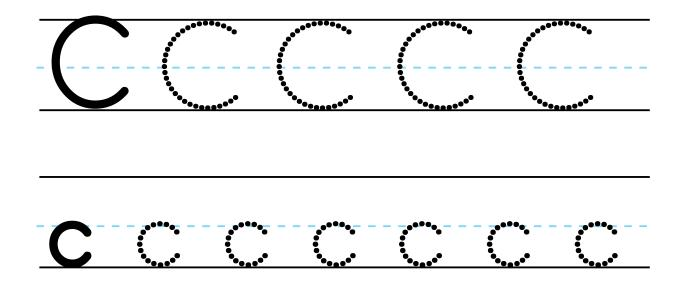


Color the books that have the letter **b** on them.

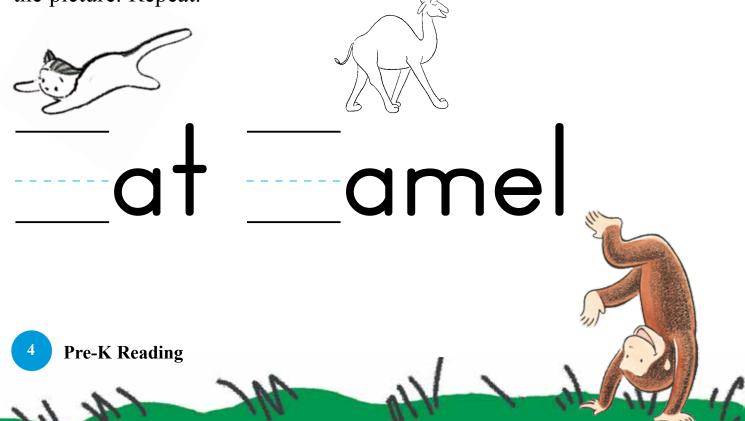


The Letter C

Trace the dotted lines on the capital and lowercase letter Cs.



Write the letter c in the space and say the word aloud. Then, color the picture. Repeat.



Seaside Delight

Reader and Sam are enjoying the sun and surf at the beach. Join in their fun and you will learn about counting and writing numbers!

You will have fun with the following activities:


- Writing numbers and counting
- Matching number words to numbers
- Drawing objects to match a number

Let's have some fun!

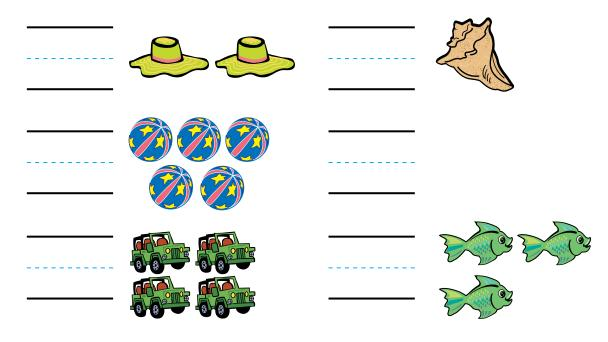
Visit www.thelearningcompany.com/workbooks for FREE learning games!

Writing Numbers from 0 to 5

Trace each number.



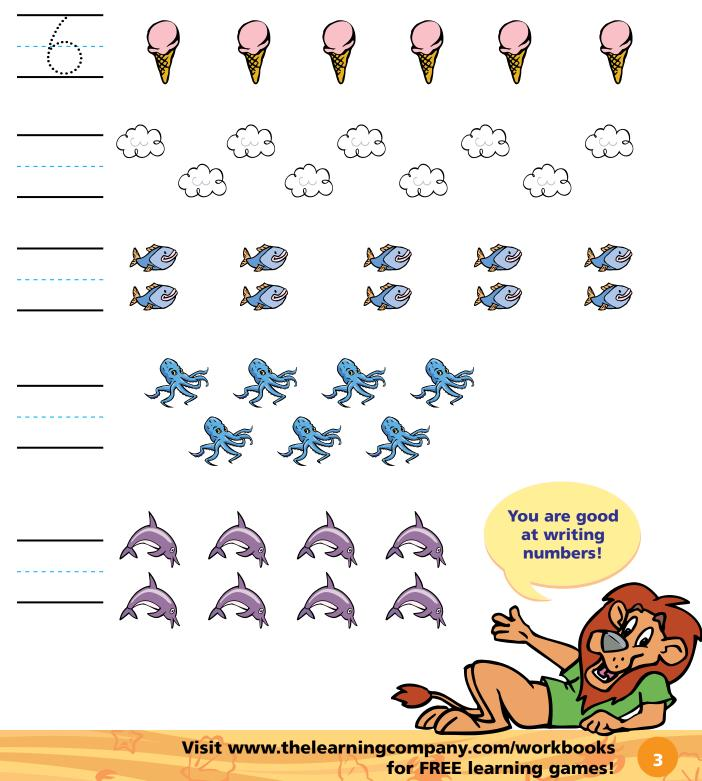
How many objects do you count? Write each number.



2

Writing Numbers from 6 to 10

How many objects do you count? Write each number.



Writing Numbers from 1 to 10

Write the number of suns in the square next to them.

